



# 1" Ceramic Dome Tweeter

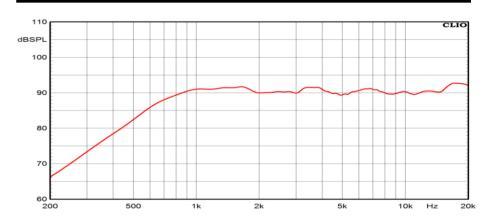
**Program Power** 200 W Rated impedance 8 Ohm 1"- 26 mm Nominal diameter Sensitivity (2,83V/1m) 91 dB

Voice coil diameter 1 in - 26 mm Frequency Range 1800-20000 Hz

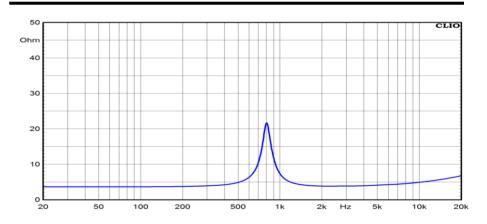
#### **SPECIFICATIONS**

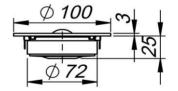
| Nominal Diameter                    | 1''- 26 mm               |
|-------------------------------------|--------------------------|
| Rated Impedance                     | 8 Ohm                    |
| Nominal Power Handling <sup>1</sup> | 100 W                    |
| Program Power <sup>2</sup>          | 200 W                    |
| Sensitivity <sup>3</sup>            | 91 dB                    |
| Frequency Range <sup>4</sup>        | 1800-20000 Hz            |
| Minimum Impedance                   | -                        |
| Flange material                     | Aluminium flange         |
| Magnet Material                     | Ferrite                  |
| Diaphragm Material                  | Treated fabric soft dome |
| Diaphragm Shape                     | Dome                     |
| Surround                            | -                        |
| Voice Coil Diameter                 | 1 in - 26 mm             |
| Voice Coil Winding Material         | Copper                   |
| Voice Coil Former Material          | Aluminum                 |
| Flux Densitry                       | -                        |
| Ferrofluid                          | No                       |
| Connection type                     | -                        |
| Recommended Crossover Frequency     | -                        |

### FREQUENCY RESPONSE CURVE 6



### FREE AIR IMPEDANCE CURVE 7





#### T/S PARAMETERS 8 Ohm

| Resonance frequency          | Fs  | 750 Hz             |
|------------------------------|-----|--------------------|
| DC Resistance                | Re  | 6,2 Ohm            |
| Mechanical Q Factor          | Qms | -                  |
| Electrical Q Factor          | Qes | -                  |
| Total Q Factor               | Qts | -                  |
| BI Factor                    | BI  | -                  |
| Effective Moving Mass        | Mms | -                  |
| Suspension Compliance        | Cms | -                  |
| Effective Piston Diameter    | D   | 32 mm - 1,26 in    |
| Effective piston area        | Sd  | 8 cm² - 1,24 sq in |
| Voice Coil Inductance @ 1kHz | Le  | -                  |

# MOUNTING AND SHIPPING INFORMATION

| Overall Diameter                 | 100 mm - 3,94 in     |
|----------------------------------|----------------------|
| Baffle Cutout Diameter           | 73-80 mm -           |
| Flange Thickness                 | 3 mm - 0,12 in       |
| Total Depth                      | 29 mm - 1,14 in      |
| Bolt Circle Diameter             | 86 mm - 3,39 in      |
| Bolt Holes Quantity and Diameter | 6 / 4,4 mm - 0,17 in |
| Net Weight                       | 0,5 Kg - 1,1 lb      |
| Shipping Units                   | 12 Pcs               |

# **NOTES**

- $^{\rm 1}$  Nominal power is determined according to AES2-1984 (r2003) standard.  $^{\rm 2}$  Program Power is defined as 3 dB greater than the Nominal rating.
- 3 Sensitivity represents the averaged value of acoustic output as measured on the forward central axis of cone, at distance 1m, when connected to 2,83V sine wave test signal.
- <sup>4</sup> Frequency range is given as the band of frequencies delineated by the lower and upper limits where the output level drops by 10 dB below the rated sensitivity in half space environment.
- Linear Math. Xmax is calculated as (Hvc-Hg)/2 + Hg/4 where Hvc is the coil depth and Hg is the gapdepth.
  Frequency response curve is measured on IEC Baffle.
- <sup>7</sup> Impedance curve is measured in free air conditions at small signals.